UNITED STATES SECURITIES AND EXCHANGE COMMISSION

Washington, D.C. 20549

FORM 8-K

CURRENT REPORT
Pursuant to Section 13 or 15(d)
of the Securities Exchange Act of 1934

Date of Report (Date of earliest event reported): January 11, 2023

LANTHEUS HOLDINGS, INC. (Exact name of registrant as specified in its charter)

	(Exac	et name of registrant as specified in its charter	r)
	Delaware (State or other jurisdiction of incorporation)	001-36569 (Commission File Number)	35-2318913 (IRS Employer Identification No.)
		201 Burlington Road, South Building Bedford, Massachusetts 01730 (Address of principal executive offices) (Zip code)	
	Registrant's t	telephone number, including area code: (978)	671-8001
	(Fоги	Not Applicable ner name or former address, if changed since last report.)
	ck the appropriate box below if the Form 8-K filing twing provisions (see General Instruction A.2. below		obligation of the registrant under any of the
	Written communications pursuant to Rule 425 ur	nder the Securities Act (17 CFR 230.425)	
	Soliciting material pursuant to Rule 14a-12 unde	r the Exchange Act (17 CFR 240.14a-12)	
	Pre-commencement communications pursuant to	Rule 14d-2(b) under the Exchange Act (17 CFF	R 240.14d-2(b))
	Pre-commencement communications pursuant to	Rule 13e-4(c) under the Exchange Act (17 CFF	R 240.13e-4(c))
ecu	urities registered pursuant to Section 12(b) of the A	act:	
	Title of each class	Trading Symbol(s)	Name of each exchange on which registered
	Common stock, par value \$0.01 per share cate by check mark whether the registrant is an emeter) or Rule 12b-2 of the Securities Exchange Act		The Nasdaq Global Market of the Securities Act of 1933 (§230.405 of this
			Emerging growth company $\ \square$
	emerging growth company, indicate by check man or revised financial accounting standards provided		

Item 7.01 Regulation FD Disclosure

On January 11, 2023, Lantheus Holdings, Inc. (the "Company") is delivering a presentation at the 41st Annual J.P. Morgan Healthcare Conference, which also will be webcast live. A copy of the slide presentation that will be used by representatives of the Company in connection with the presentation (the "Corporate Presentation") is attached to this Current Report on Form 8-K as Exhibit 99.1. The Corporate Presentation is current as of January 11, 2023, and the Company disclaims any obligation to update or revise the Corporate Presentation, including with respect to any forward-looking statements, to reflect changed assumptions, the occurrence of unanticipated events or changes to future operating results over time, unless required by law

The information in this Item 7.01 and Exhibit 99.1 attached hereto are intended to be furnished and shall not be deemed "filed" for any purpose, including for the purposes of Section 18 of the Securities Exchange Act of 1934, as amended (the "Exchange Act"), or otherwise subject to the liabilities of that Section, nor shall they be deemed incorporated by reference into any filing under the Securities Act of 1933, as amended, or the Exchange Act, except as expressly set forth by specific reference in such filing.

Item 9.01 Financial Statements and Exhibits

(d) Exhibit

Exhibit Number Exhibit Description

99.1* Corporate Presentation

104 Cover Page Interactive Data File (embedded within the Inline XBRL document)

* Exhibit 99.1 attached hereto is being furnished and shall not be deemed "filed" for purposes of Section 18 of the Exchange Act or otherwise subject to the liabilities of that section, nor shall such information be deemed incorporated by reference in any filing under the Securities Act of 1933, as amended, except as shall be expressly set forth by specific reference in such filing.


SIGNATURES

Pursuant to the requirements of the Securities Exchange Act of 1934, the registrant has duly caused this report to be signed on its behalf by the undersigned hereunto duly authorized.

LANTHEUS HOLDINGS, INC.

By: /s/ Daniel M. Niedzwiecki
Name: Daniel M. Niedzwiecki
Title: Senior Vice President and General Counsel

Date: January 11, 2023



41st Annual J.P. Morgan Healthcare Conference

January 11, 2023



Safe Harbor Statements

Cautionary Statement Regarding Forward-Looking Statements

Cautionary Statement Regarding Forward-Looking Statements

This document contains forward-looking statements within the meaning of the Private Securities Litigation Reform Act of 1995, as amended, that are subject to risks and uncertainties and are made pursuant to the safe harbor provisions of Section 27A of the Securities Act of 1933, as amended, and Section 21E of the Securities Exchange Act of 1934, as amended. Forward-looking statements may be identified by their use of terms such as "anticipate," "believe," "confident," "conlinue," "could," "estimate," "expect," "guidance," "intend," "introduce," "may," "momentum," "plan," "predict," "progress," "project," "promising," "larget," "will," "would" and other similar terms. Such forward-looking statements are based upon current plans, estimates and expectations that are subject to risks and uncertainties that could cause actual results to materially differ from those described in the forward-looking statements should not be regarded as a representation that such plans, estimates and expectations will be achieved. Readers are cautioned not to place undue reliance on the forward-looking statements should not be the project of safe and the subject to risks and uncertainties that could cause our actual results to materially differ from those described in the forward-looking statements contained herein, which speak only as of the date hereof. The Company underfakes no obligation to publicly update any forward-looking statements include: (i) our ability to obtain FDA approval for additional positron emission tomography ("PEI") manufacturing facilities ("PMFs") to manufacture PYLARIFY, (8) the ability of PMFs to manufacture PYLARIFY as a camerical product demand, (C) our ability to sell PYLARIFY to customers, (D) our ability to obtain and maintain adequate coding, coverage and payment for PYLARIFY, and (E) our ability to establish PYLARIFY and commercial product demands and challenges; (iii) the global Molybdenum-99 ("New-99") supply; (iv) our ability to have third p the Risk Factors section in our Annual Reports on Form 10-K and our Quarterly Reports on Form 10-Q).

All trademarks, logos and service marks on this page are the property of their respective owners

Non-GAAP Financial Measures

The Company uses non-GAAP financial measures, such as adjusted net income and its line components; adjusted net income per share - fully diluted; and free cash flow. The Company's management believes that the presentation of these measures provides useful information to investors. These measures may assist investors in evaluating the Company's operations, period over period. However, these measures may exclude items that may be highly variable, difficult to predict and of a size that could have a substantial impact on the Company's reported results of operations for a particular period. Management uses these and other non-GAAP measures internally for evaluation of the performance of the business, including the allocation of resources and the evaluation of results relative to employee performance compensation targets. Investors should consider these non-GAAP measures only as a supplement to, not as a substitute for or as superior to, measures of financial performance prepared in accordance with GAAP



Lantheus – A Growth Company

FOUNDED: 1956

\$800M TTM Revenues¹

25% 5-Year Revenue CAGR¹

TICKER: LNTH



Delivering life-changing science to patients and providers, going further to improve outcomes and lives.

Leader in radiopharmaceuticals

65 years of radiopharmaceutical expertise, including development, manufacturing, and commercialization

#1 PSMA PET Imaging Agent with Sustainable Competitive Advantages

#1 Ultrasound Enhancing Agent used in the U.S. for almost 20 years²

Executing On Our Strategy to:







Continue to advance our purpose to

FIND. FIGHT. FOLLOW.

disease to deliver better patient outcomes

Trailing 12-month revenues ending 3Q 2022. 5-year revenue CAGR ending 3Q 2022

LANTHEUS



Precision Diagnostics

Our leading diagnostic products assist healthcare professionals (HCPs) in Finding and Following diseases with a current focus in cardiology

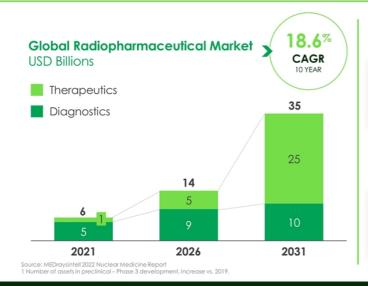
Radiopharmaceutical Oncology

Diagnostics and therapeutics that aid HCPs in Finding, Fighting and Following cancer

Strategic Partnerships and Other

Strategic Partnerships with a focus on enabling precision medicine with biomarkers, digital solutions and pharma services platforms

Uniquely Positioned to Take Advantage of the Renaissance in Radiopharmaceuticals



RADIOPHARMACEUTICAL THERAPIES

IN DEVELOPMENT

Isotope	# Assets	D vs. 19
Actinium 225	20	+25%
Lutetium 177	58	+38%
lodine 131	16	+23%

PET RADIOPHARMACEUTICAL DIAGNOSTICS

IN DEVELOPMENT

Isotope	# Assets	D vs. '19
Fluorine 18	115	+12%
Gallium 68	89	+45%
Copper 64	41	+28%

LANTHEUS:

Poised to take Advantage of the Renaissance in Radiopharmaceuticals



RECOGNIZED LEADER

in radiopharmaceuticals



UNIQUELY POSITIONED

to launch new radiopharmaceutical products





right experience & knowhow to capture the opportunity



Radiopharmaceuticals (Diagnostic and Therapeutic) Undergoing > 350 Clinical Trials



© 2023 Lantheus. All rights reserved. For Internal Use Only.

5



Near-Term Growth Drivers



Prostate Specific Membrane Antigen (PSMA) PET Imaging Agent for Prostate Cancer

Launched June 2021

90K+ scans \$410.2M Net Sales

Since Launch through 3Q 2022

Drivers of Success



Innovation



Significant unmet need



Operational Excellence



Firmly established as the market leading PSMA PET imaging agent for the U.S. prostate cancer community



Prostate Cancer is the 2nd Most Common Cancer in American Men¹



~279K new cases²

~34.5K deaths1

1:8

Diagnosed with prostate cancer during his lifetime¹

Up to 50% will experience a recurrence³

3.2M+

Are living with prostate cancer today¹

~1:41

Will die of prostate cancer¹

65 or older

demographic trends key factor in expected growth¹

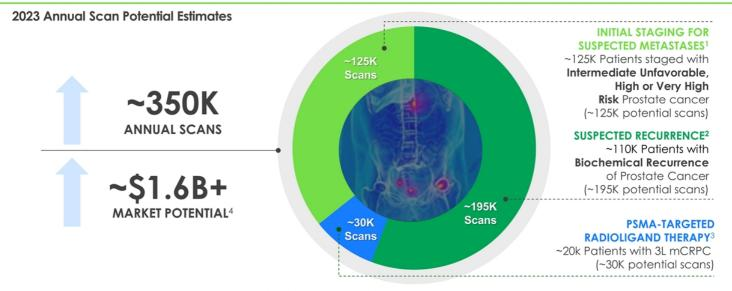
American Cancer Society. Cancer Facts & Figures 2022. American Cancer Society; Atlanta, Ga. 2022.

Forcill & Coci. *Ga-PSMA-11 PEI/CT in prostate cancer patients with biochemical recurrence after radical prostatectomy and PSA <0.5 ng/ml. Efficacy and impact on freatment strategy. European Journal of Nuclear Medicine and Molecul Imaging https://doi.org/10.1007/s00259-018-4066-4 (Published online 15 June 2018).



~\$1.6B U.S. PSMA PET Imaging TAM

Estimate +2-3% annual growth due to increasing incidence / prevalence⁵



LANTHEUS

Market research interviews, survey, and analysis, Wenzel 2021 Prostate, Nezolosky 2018 J. Clin. Oncol., Agrawal 2020 JAMA.
Scher HI, Solo K, Valant J, Todd MB, Mehra M. 2015, Prevalence of Prostate Cancer Clinical States and Mortality in the United States: Estimates Using a Dynamic Progression Model. PloS one 10: e0139440. Based on: CDC.gov, SEER
Databases. NCCN.org and Axiom Primary and Secondary Market Research and Analysis, validated by Bohm Epidemiology 2020.

31. treatment of adult patients with PSMA-positive mCRPC who have already been treated with other anticancer treatments (androgen receptor pathway inhibition and taxane-based chemotherapy).

Addressable market based on: current management estimates, internal data and observed market price.
Laniheus market research and analysis with ordering physicians, NCCN, ACS, UpToDate, SEER.



VIAL (Perflutren Lipid Microsphere)
INJECTABLE SUSPENSION

DEFINITY RT

(Perflutren Lipid Microsphere)
INJECTABLE SUSPENSION

Launched 2001

21M+ echo studies have been performed with DEFINITY

2022 Net Sales through 3Q

\$181.4M



Drivers of Success

- · Clinical Differentiation
- Distribution Model
- Supporting Data & Publications



Market Leading Ultrasound Enhancing Agent



© 2023 Lantheus. All rights reserved.

10

Heart Disease is the #1 Cause of Death in the U.S.1 100M+ Impacted in the U.S.²

2022

Heart Disease Estimates (U.S.)

> 20M Adults WITH CAD1,3

> > ~875K **DEATHS**³

Every 40 seconds

on average, someone in the U.S. will have a myocardial infarction¹

214.6 per 100,000

the age adjusted U.S. death rate attributable to CVD³

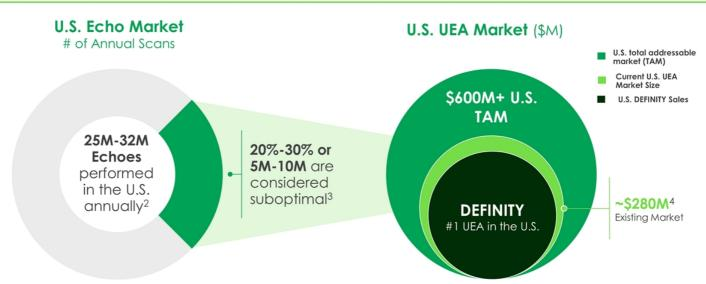
2 in 10 deaths

from CAD happen in adults less than 65 years old³

2022 Heart Disease and Stroke Statistics Update Fact Sheet.
Between 2015 and 2018; 2022 Heart Disease and Stroke Statistics Update fact sheet.
Heart Disease and Stroke Statistics – 2022: A Report From the American Heart Association. Circulation. 2022;145(8): e153-e 639.



U.S. Ultrasound Enhancing Agent (UEA) TAM is \$600M+1



- U.S. market: Internal Lantheus estimate.
 Source: AMR, Echocardiography Monthly Monitor and Real World Data; Kurt M et al. Journal of the American College of Cardiology, March 2009; Senior R et al., The European Society of Cardiology, 2006. @2020 Millennium Research Group, Inc. All rights reserved. Reproduction, distribution, transmission or publication is prohibited. Reprinted with permission.
 20%-30% of echocardiograpms result in sub-coptimal images. Sources: I. Kurt M et al. Impact of contrast echocardiography on evaluation of ventricular function and clinical management in a large prospective cohort. Journal of the American College of Cardiology, Vol 53, No 9, March 2009, 802-810; II. Platts DG and Fraser JF. Contrast echocardiography in critical care: echoes of the future? A review of the role of microsphere contrast echocardiography. Critical Care and Resuscitation, Vol 12, No 1, March 2011, 44-55; III. Senior R et al., Clinical benefits of contrast-enhanced echocardiography during rest and stress examinations. The European Society of Cardiology 6, Suppl. 2, 2005, \$6-\$13.

 Internal Lantheus estimate.

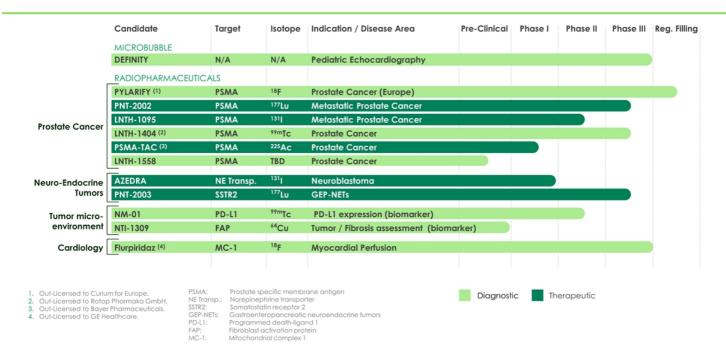




Sustaining Double Digit Growth

A 2000 La Proposition Contraction Contract

Lantheus Product Pipeline





Radiopharmaceutical Portfolio Expands with Late-stage Therapeutic Candidates (1/2)

PNT2002

(Licensed from POINT, December 2022)

~\$3.5B TAM¹ (U.S.)

¹⁷⁷Lu-based PSMA-targeted radiopharmaceutical therapy in development to treat metastatic castration-resistant prostate cancer (mCRPC)

Combines a PSMA-targeted ligand, PSMA-I&T, with the beta-emitting radioisotope lutetium-177 (177Lu)

Phase 3 SPLASH Trial for mCRPC Ongoing

Data from 27 patients enrolled in Lead-In cohort presented at ESMO 2022:

- 84.8% of individuals imaged with PSMA-PET met PSMA eligibility criteria
- Median rPFS was 11.5 months, longer than statistical assumptions of the protocol
- Reduction of ≥ 50% of PSA baseline PSA (PSA50 response) was achieved in 42% of patients
- Well tolerated with no treatment-related deaths and few treatment-related AEs of grade 3 or higher





70K+ men eligible for mCRPC treatment every year in the U.S.

. Projected TAM in 2029 based on management estimates and internal date



Radiopharmaceutical Portfolio Expands with Late-stage Therapeutic Candidates (2/2)

PNT2003

(Licensed from POINT, December 2022)



Somatostatin receptor (SSTR) targeted radioligand therapy with non-carrier added ¹⁷⁷Lu in development to treat SSTR-positive gastroenteropancreatic neuroendocrine tumors (GEP-NETs)

- Uses the SSTR-targeted DOTA-TATE ligand, also utilized in currently approved radiopharmaceutical product for the GEP-NETs indication
- SSTRs seen as ideal targets for GEP-NET and certain other NETs therapy
- Somatostatin analogs have been developed with anti-secretory and anti-proliferative effects for NET therapy
- Randomized clinical trials with somatostatin analogs have demonstrated efficacy





18K GEP-NET patients in the U.S.

1. Projected TAM in 2027 based on management estimates and GlobalData Neuroendocrine Tumors Global Drug Forecast and Market Analysis to 2030, published Sept 2021.





Strong Financial Profile Enables Investment Strategy

Disciplined Strategic and Financial Approach to Growth



Delivering on Our Strategy

- Sustain double-digit growth
- Diversify our portfolio
- Position Lantheus as a category leader



Enabling an Attractive & Sustainable Financial Profile

- Revenue growth
- Margin expansion
- FCF generation
- Flexible balance sheet



Continuing to Execute

- Invest in strategically aligned organic and inorganic assets
- Integrate and deliver on value creation drivers
- Create shareholder value



18

5-year Financial Targets



Favorable volume and product mix

Managing for profitability



Delivering levered P&L

Disciplined investment to support growth and efficiencies



CUMULATIVE FCF

Strong cash and earnings growth

Prioritized capital expenditures

Delivering Profitable Growth

1. FCF = Free Cash Flow = Operating Cash Flow less Capital Expenditures; 2022-2027 cumulative estimate



2023 Lantheus. All rights reserved.



Summary

AMM - the Hills and

Lantheus – A Growth Company

CLEAR STRATEGY TO CREATE SHAREHOLDER VALUE







PROVEN TRACK RECORD OF SUCCESS

65 years of radiopharmaceutical expertise

#1 PSMA PET Imaging Agent with Sustainable Competitive Advantages

#1 Ultrasound Enhancing Agent used in the U.S. for almost 20 years¹

DISCIPLINED CAPITAL ALLOCATION STRATEGY

Enabling an Attractive & Sustainable Financial Profile

Managing and Investing for Longterm Growth, Profitability & Cash Flow Generation

Rigorous Business Development Process and Focus on Value Creation

Continue to advance our purpose to

FIND. FIGHT. FOLLOW.

disease to deliver better patient outcomes





Appendix

A 2000 La Proposition Contraction Contract

Proven Management Team with Deep Industry Expertise



Mary Anne Heino
President and Chief Executive
Officer
2013

Previously: Janssen, Centocor, Inc, Angleini, Labopharm



Robert Marshall Chief Financial Officer and Treasurer 2018

Previously: Zimmerbiomet, Brown and Williamson Tobacco



Paul Blanchfield
Chief Operating Officer

Previously: Takeda, Shire, McKinsey & Company

2022



Etienne Montagut
Chief Business Officer
2018

Previously: GE Healthcare, Ipsen



Daniel Niedzwiecki SVP – General Counsel and Corporate Secretary 2013

Previously: Weil, Gotshal & Manges, Palmer & Dodge



Jean-Claude Provost, M.D. Chief Medical Officer

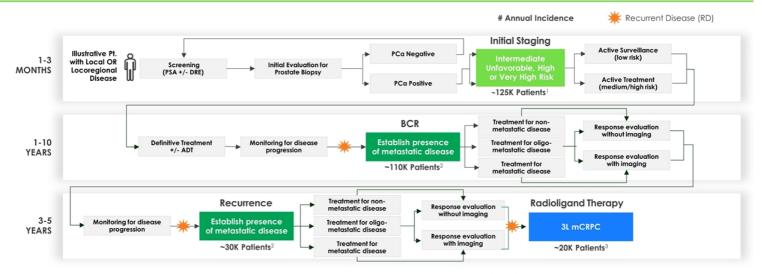
Previously: Theranostics Consulting, GE Healthcare, Pfizer, Bayer, Merck-Serono

Seasoned and Experienced with a Strong Track Record of Value Creation



23

Prostate Cancer Patients May Undergo Imaging Several Times **During Their Disease Journey**



Estimated 2-3% annual growth due to increasing incidence / prevalence⁴

- Market research interviews, survey, and analysis, Wenzel 2021 Prostate, Nezolosky 2018 J. Clin. Oncol., Agrawal 2020 JAMA,
 Scher HI, Solo K, Valant J, Todd MB, Mehra M. 2015. Prevalence of Prostate Cancer Clinical States and Mortality in the United States: Estimates Using a Dynamic Progression Model. PloS one 10:
 e0139440. Based on: CDC.gov, SEER Database, NCCN.org and Axiom Primary and Secondary Market Research and Analysis, validated by Bohm Epidemiology 2020.
 Global Data 3rd line treatment for metostatic costration-resistant prostate cancer ("mCRPC"), Lantheus primary market research informing imaging procedures performed during radioligand treatment.
 Lantheus market research and analysis with ordering physicians, NCCN, ACS, UpToDate, SEER.

